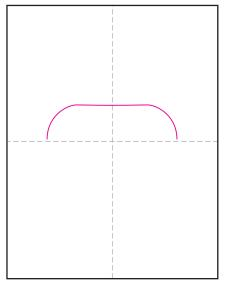
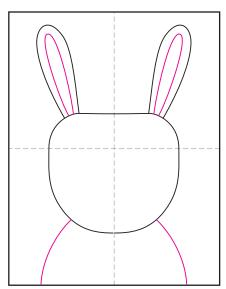

Draw a Cute Bunny Face



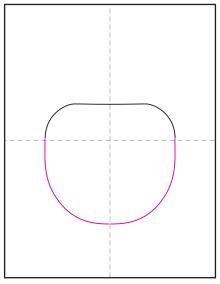
1. Start the top of the head.



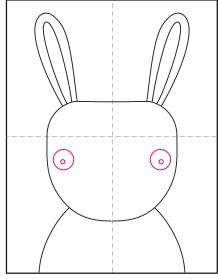
4. Add inside ears and shoulders.



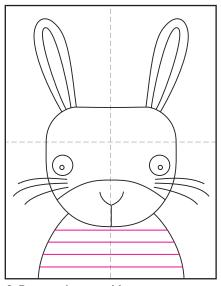
7. Add nose line and whiskers.



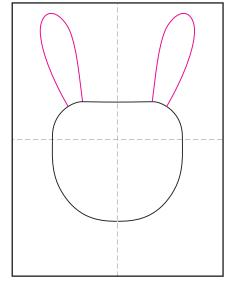
2. Finish bottom of head.




5. Draw eyes and dots inside.




8. Draw stripes on shirt.



3. Draw two ears.



6. Draw the bunny nose.



9. Trace with a marker and color.

Cute Bunny Face

