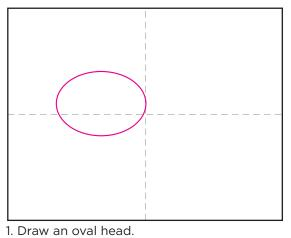
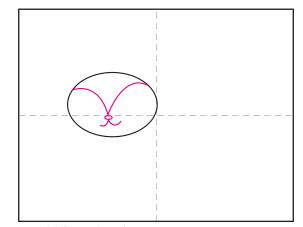
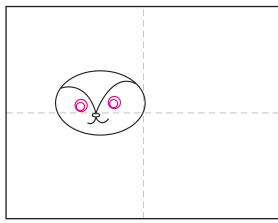
Draw a Rabbit

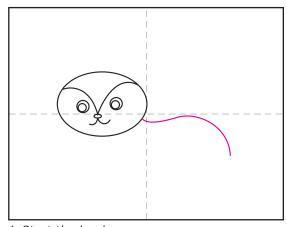





2. Add face details.




3. Draw the two eyes.




4. Start the back.







6. Draw the belly and front legs.



7. Add ears, chest line and back leg.



8. Add inside ears, tail and grass line.



9. Trace with a marker and color.

Rabbit

