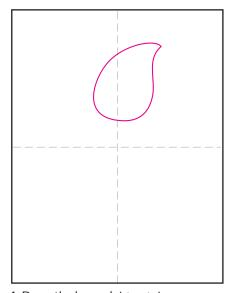
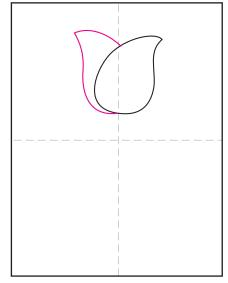
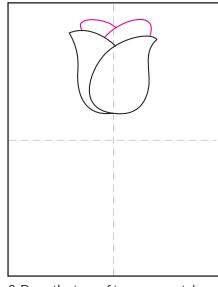
## Draw a Rose



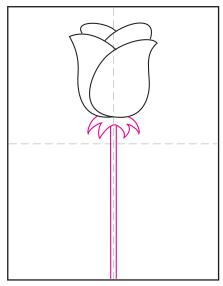
1. Draw the large right petal.



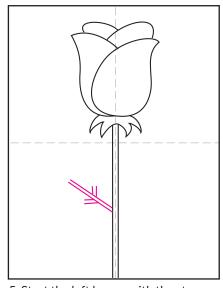
2. Add the left petal behind the right.



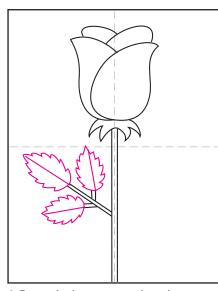
3. Draw the tops of two more petals.



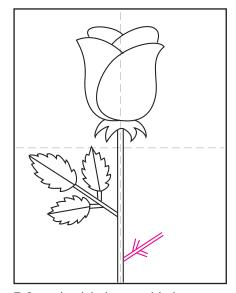
4. Add the stem below the petals.



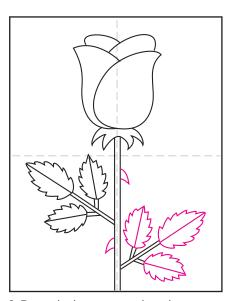
5. Start the left leaves with the stems.



6. Draw the leaves at each end.



7. Start the right leaves with the stems.



8. Draw the leaves at each end.



9. Trace with a marker and color.

## Rose

