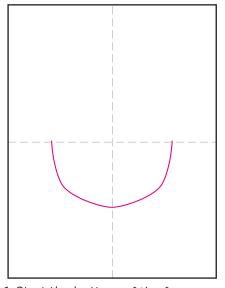
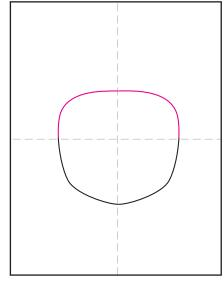
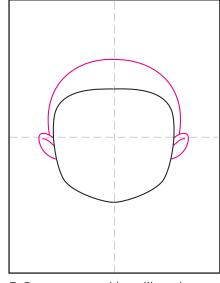
Draw Zuri from Hair Love



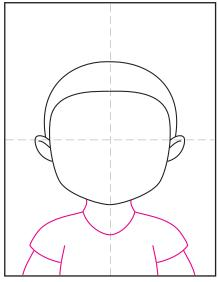
1. Start the bottom of the face.




2. Add the top of the face.




3. Draw ears and headline above.




4. Draw a neck and shoulders.




5. Start two large eyes.



6. Finish eyes, brows, nose, mouth.



7. Hair option: Two puffs.



8. Another option: band and curls.



9. Trace with a marker and color.

Zuri from Hair Love

